

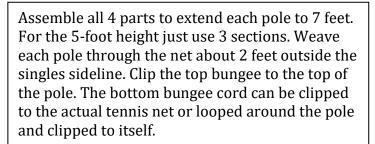
Airzone System ™ Instructions


www.OnCourtOffCourt.com

The Airzone creates a raised net in two different ways to help players visually learn to hit with more net clearance. Your Airzone System Package Includes the following:


- 1. Two chrome screw-together poles
- 2. Bungee and winder
- 3. Airzone Net
- 4. 4 yellow foam target guides
- 5. Airzone carry case
- 6. Airzone Drill Book

"The Airzone and Ropezone have been instrumental in the growth of our tennis lesson program. We use them nearly every day." Fernando Velasco, USPTA and PTR Master Pro









Use the yellow bungee to create a line above the tennis net that can be hit over or under, depending on the desired exercise or drill. Just clip the ends of the bungee to the top of each pole. To create highly visual target windows on relatively non-windy days, slide the foam noodles targets on the bungee as shown on the bottom photo. The foam tubes can be used vertically or horizontally, or half and half as shown.